
E-LIGHTZ



SL40 | SL40LP | SL40SD Opaque diffuser Beam 110°

Wide angle lighting

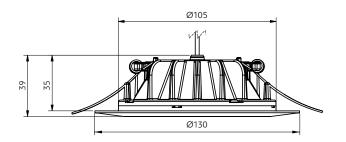


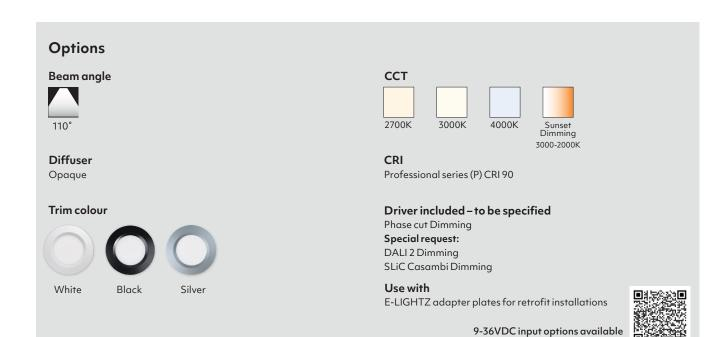




E-LIGHTZ

- suitable for retrofit and new installations
- wide beam angle
- low power option
- IP65 front
- perfect for retrofit to replace 100W incandescent
- ideal for bathrooms, walk-in wardrobes
- constant current





Product information

Example: White, 3000K, CRI 90 Contact Switch Lighting for data of other variants

Driver Insulation coverable Delivered Power UK/EU (W) ΝZ ΑU (mA) lumens (lm) 150 6.8 590 IC-F IC-4 1060 IC-F IC-4 300 12.4










Front

Size Cut-out 130x35mm Ø101-120mm

Click the QR code for low voltage driver options

how to specify E-LIGHTZ

Please confirm model option availability from our website. Not every combination is compatible.





















Please see www.switch-lighting.co.nz for full specifications, lux levels, SDoCs, ies files and installation instructions.